











MEASURING GUIDE FOR CUSTOM MADE EXHAUST

All measurements should be in inches. Please use a soft tape measure or tailor's tape measure when recording measurements for radius or elbows. Heatshield Products does not assume any liability for miss recorded measurements. Any changes due to bad measuring will be at an additional cost.

Use one guide per jacket needed. Print as many copies as needed.

Straight Pipe Guide:



Your Reference Number: _____	
Quantity: _____	
Pipe Diameter (P1): _____	
Pipe Length (P2): _____	
Liner None: <input type="checkbox"/> SS MESH: <input type="checkbox"/> Inferno Mat: <input type="checkbox"/>	
Insulation Thickness: None: <input type="checkbox"/> 1/4": <input type="checkbox"/> 1/2": <input type="checkbox"/> 1": <input type="checkbox"/> 2": <input type="checkbox"/>	
Outer Color: Silver/Grey: <input type="checkbox"/> Black: <input type="checkbox"/> Lava Shield: <input type="checkbox"/> Black Lava: <input type="checkbox"/>	
   	
Attachment Lacing Hk: <input type="checkbox"/> Stud: <input type="checkbox"/> D Ring: <input type="checkbox"/> H&Loop: <input type="checkbox"/>	
   	
Flap: <input type="checkbox"/> (For Hog Rings)	
H&K Bungee: <input type="checkbox"/>	
Additional Notes: (Be sure to include an holes needed for fittings or sensors. Please give us hole size and location(s).)	

After completion, email or fax form back to Heatshield Products, Inc.
Fax (760) 755-7328 OR email sales@heatshieldproducts.com.

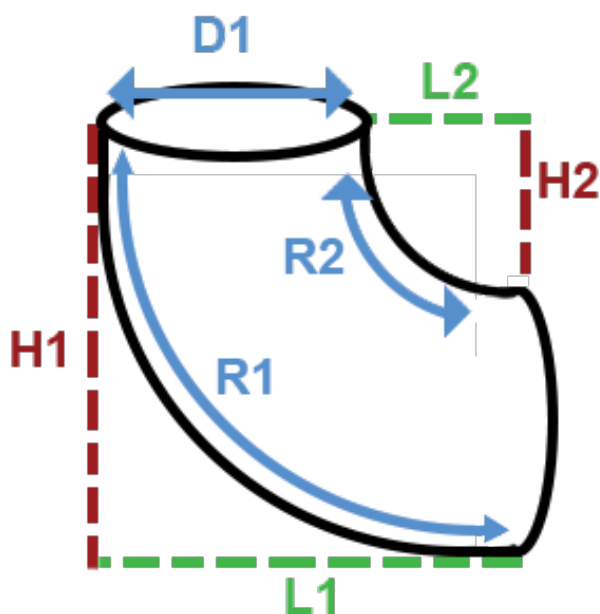


MEASURING GUIDE FOR CUSTOM MADE EXHAUST

All measurements should be in inches. Please use a soft tape measure or tailor's tape measure when recording measurements for radius or elbows. Heatshield Products does not assume any liability for miss recorded measurements. Any changes due to bad measuring will be at an additional cost.

Use one guide per jacket needed. Print as many copies as needed.

Radius/Elbow Guide:



Your Reference Number: _____

Quantity: _____

Pipe Diameter (D1): _____

Outer Radius Length (R1): _____

Inner Radius Length (R2): _____

Outer Radius Height (H1): _____

Outer Radius Length (L1): _____

Inner Radius Height (H2): _____

Inner Radius Length (L2): _____

Liner None: ☐ SS MESH: ☐ Inferno Mat: ☐

Insulation Thickness:

None: ☐ 1/4": ☐ 1/2": ☐ 1": ☐ 2": ☐

Outer Color:

Silver/Grey: ☐ Black: ☐ Lava Shield: ☐ Black Lava: ☐



Attachment

Lacing Hk: ☐

Stud: ☐

D Ring: ☐

H&Loop: ☐



Flap: ☐

(For Hog Rings)

H&K Bungee: ☐

Additional Notes:

(Be sure to include an holes needed for fittings or sensors. Please give us hole size and location(s).)

After completion, email or fax form back to Heatshield Products, Inc.

Fax (760) 755-7328 OR email sales@heatshieldproducts.com.



MEASURING GUIDE FOR CUSTOM MADE EXHAUST

All measurements should be in inches. Please use a soft tape measure or tailor's tape measure when recording measurements for radius or elbows. Heatshield Products does not assume any liability for miss recorded measurements. Any changes due to bad measuring will be at an additional cost.

Use one guide per jacket needed. Print as many copies as needed.

Bend/Radius Guide:



Your Reference Number: _____

Quantity: _____

Pipe Diameter (D1): _____

Outer Bend Length (R1): _____

Inner Bend Length (R2): _____

Outer Bend Height (H1): _____

Outer Bend Length (L1): _____

Inner Bend Height (H2): _____

Inner Bend Length (L2): _____

Liner None: ☐ SS MESH: ☐ Inferno Mat: ☐

Insulation Thickness:

None: ☐ 1/4": ☐ 1/2": ☐ 1": ☐ 2": ☐

Outer Color:

Silver/Grey: ☐

Black: ☐

Lava Shield: ☐

Black Lava: ☐



Attachment

Lacing Hk: ☐

Stud: ☐

D Ring: ☐

H&Loop: ☐



Flap: ☐
(For Hog Rings)

H&K Bungee: ☐

Additional Notes:

(Be sure to include an holes needed for fittings or sensors. Please give us hole size and location(s).)

After completion, email or fax form back to Heatshield Products, Inc.

Fax (760) 755-7328 OR email sales@heatshieldproducts.com.

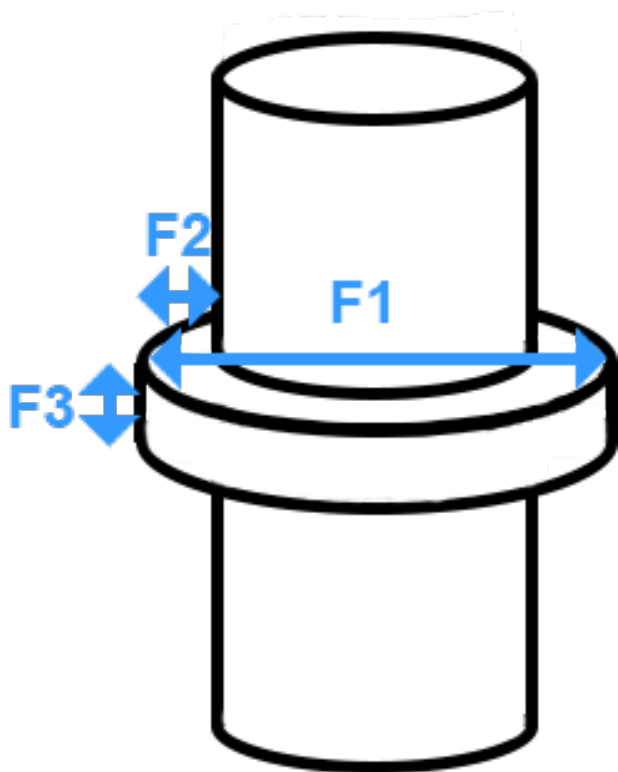










MEASURING GUIDE FOR CUSTOM MADE EXHAUST

All measurements should be in inches. Please use a soft tape measure or tailor's tape measure when recording measurements for radius or elbows. Heatshield Products does not assume any liability for miss recorded measurements. Any changes due to bad measuring will be at an additional cost.

Use one guide per jacket needed. Print as many copies as needed.

Flange Measuring Guide:



Your Reference Number: _____	
Quantity: _____	
Flange Diameter (F1): _____	
Depth of Flange to Pipe (F2): _____	
Flange Width (F3): _____	
Liner	None: <input type="checkbox"/> SS MESH: <input type="checkbox"/> Inferno Mat: <input type="checkbox"/>
Insulation Thickness:	
None: <input type="checkbox"/> 1/4": <input type="checkbox"/> 1/2": <input type="checkbox"/> 1": <input type="checkbox"/> 2": <input type="checkbox"/>	
Outer Color:	
Silver/Grey: <input type="checkbox"/> Black: <input type="checkbox"/> Lava Shield: <input type="checkbox"/> Black Lava: <input type="checkbox"/>	
	
	
Attachment	
Lacing Hk: <input type="checkbox"/> Stud: <input type="checkbox"/> D Ring: <input type="checkbox"/> H&Loop: <input type="checkbox"/>	
	
	
Flap: <input type="checkbox"/> (For Hog Rings)	H&K Bungee: <input type="checkbox"/>
Additional Notes: (Be sure to include an holes needed for fittings or sensors. Please give us hole size and location(s).)	

After completion, email or fax form back to Heatshield Products, Inc.
Fax (760) 755-7328 OR email sales@heatshieldproducts.com.

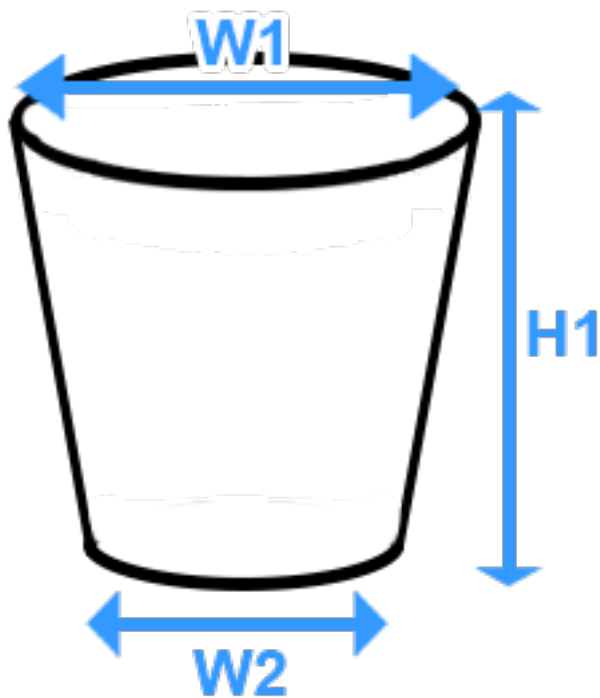










MEASURING GUIDE FOR CUSTOM MADE EXHAUST

All measurements should be in inches. Please use a soft tape measure or tailor's tape measure when recording measurements for radius or elbows. Heatshield Products does not assume any liability for miss recorded measurements. Any changes due to bad measuring will be at an additional cost.

Use one guide per jacket needed. Print as many copies as needed.

Reducer Measuring Guide:



Your Reference Number: _____	
Quantity: _____	
Reducer Top Diameter (W1): _____	
Reducer Bottom Diameter (W2): _____	
Reducer Height (H1): _____	
Liner None: <input type="checkbox"/> SS MESH: <input type="checkbox"/> Inferno Mat: <input type="checkbox"/>	
Insulation Thickness:	
None: <input type="checkbox"/> 1/4": <input type="checkbox"/> 1/2": <input type="checkbox"/> 1": <input type="checkbox"/> 2": <input type="checkbox"/>	
Outer Color:	
Silver/Grey: <input type="checkbox"/> Black: <input type="checkbox"/> Lava Shield: <input type="checkbox"/> Black Lava: <input type="checkbox"/>	
   	
Attachment	
Lacing Hk: <input type="checkbox"/> Stud: <input type="checkbox"/> D Ring: <input type="checkbox"/> H&Loop: <input type="checkbox"/>	
   	
Flap: <input type="checkbox"/> (For Hog Rings)	
H&K Bungee: <input type="checkbox"/>	
Additional Notes: (Be sure to include an holes needed for fittings or sensors. Please give us hole size and location(s).)	

After completion, email or fax form back to Heatshield Products, Inc.
Fax (760) 755-7328 OR email sales@heatshieldproducts.com.

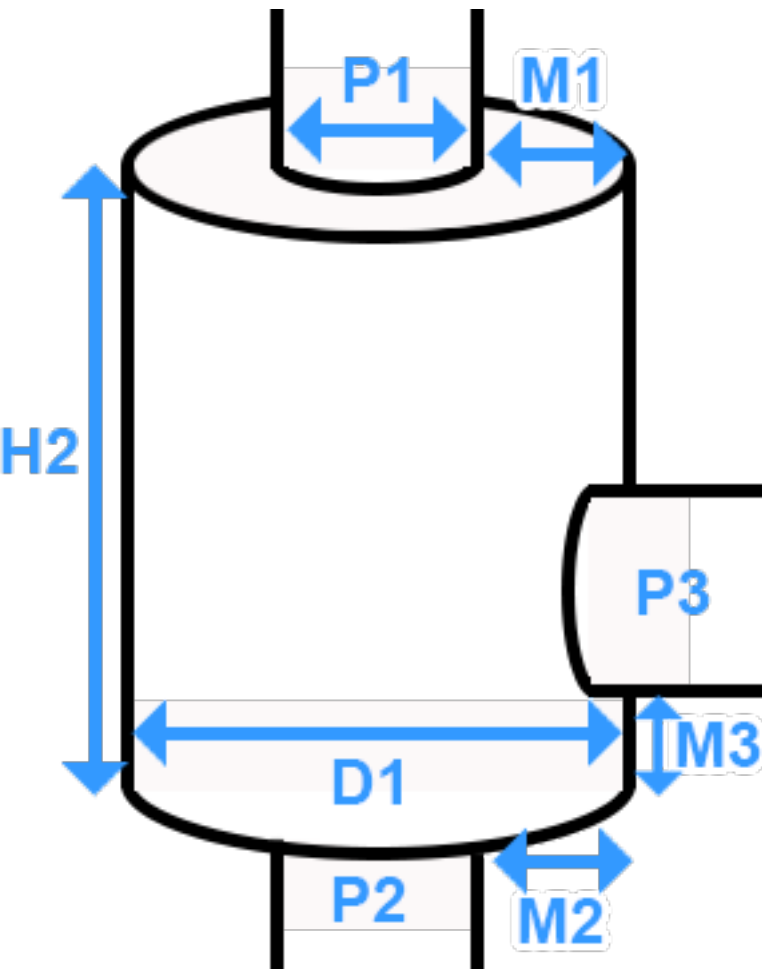










MEASURING GUIDE FOR CUSTOM MADE EXHAUST

All measurements should be in inches. Please use a soft tape measure or tailor's tape measure when recording measurements for radius or elbows. Heatshield Products does not assume any liability for miss recorded measurements. Any changes due to bad measuring will be at an additional cost.

Use one guide per jacket needed. Print as many copies as needed.

Muffler/Silencer Measuring Guide:



Your Reference Number: _____	
Quantity: _____	
Diameter (D1): _____	
Pipe Diameter (P1): _____	
Pipe 1 to Muffler Wall (M1): _____	
Pipe Diameter (P2): _____	
Pipe 2 to Muffler Wall (M2): _____	
Pipe Diameter (P3): _____	
Pipe 3 to Muffler Wall (M3): _____	
Liner None: <input type="checkbox"/> SS MESH: <input type="checkbox"/> Inferno Mat: <input type="checkbox"/>	
Insulation Thickness: None: <input type="checkbox"/> 1/4": <input type="checkbox"/> 1/2": <input type="checkbox"/> 1": <input type="checkbox"/> 2": <input type="checkbox"/>	
Outer Color: Silver/Grey: <input type="checkbox"/> Black: <input type="checkbox"/> Lava Shield: <input type="checkbox"/> Black Lava: <input type="checkbox"/>	
   	
Attachment Lacing Hk: <input type="checkbox"/> Stud: <input type="checkbox"/> D Ring: <input type="checkbox"/> H&Loop: <input type="checkbox"/>	
   	
Flap: <input type="checkbox"/> (For Hog Rings) H&K Bungee: <input type="checkbox"/>	

Additional Notes:
(Be sure to include an holes needed for fittings or sensors. Please give us hole size and location(s).)

After completion, email or fax form back to Heatshield Products, Inc.
Fax (760) 755-7328 OR email sales@heatshieldproducts.com.

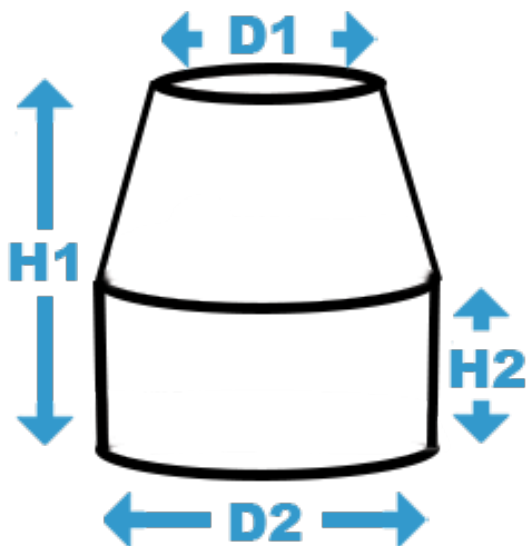










MEASURING GUIDE FOR CUSTOM MADE EXHAUST

All measurements should be in inches. Please use a soft tape measure or tailor's tape measure when recording measurements for radius or elbows. Heatshield Products does not assume any liability for miss recorded measurements. Any changes due to bad measuring will be at an additional cost.

Use one guide per jacket needed. Print as many copies as needed.

Tube Flange Measuring Guide:



Your Reference Number: _____	
Quantity: _____	
Top Diameter (D1): _____	
Bottom Diameter (D2): _____	
Overall Height (H1) _____	
Height before taper (H2) _____	
Liner None: <input type="checkbox"/> SS MESH: <input type="checkbox"/> Inferno Mat: <input type="checkbox"/>	
Insulation Thickness: None: <input type="checkbox"/> 1/4": <input type="checkbox"/> 1/2": <input type="checkbox"/> 1": <input type="checkbox"/> 2": <input type="checkbox"/>	
Outer Color: Silver/Grey: <input type="checkbox"/> Black: <input type="checkbox"/> Lava Shield: <input type="checkbox"/> Black Lava: <input type="checkbox"/>	
   	
Attachment Lacing Hk: <input type="checkbox"/> Stud: <input type="checkbox"/> D Ring: <input type="checkbox"/> H&Loop: <input type="checkbox"/>	
   	
Flap: <input type="checkbox"/> (For Hog Rings)	
H&K Bungee: <input type="checkbox"/>	
Additional Notes: (Be sure to include an holes needed for fittings or sensors. Please give us hole size and location(s).)	

After completion, email or fax form back to Heatshield Products, Inc.
Fax (760) 755-7328 OR email sales@heatshieldproducts.com.